
Large Versatile Warehouse with Office

INCLUDES FENCED YARD WITH ADDITIONAL ±.50 AC LOT



750 N 17th St. | Las Cruces, NM 88005

SWQ W Picacho Ave & N 17th St.



AVAILABLE

Building: ±18,249 SF Land: ±1.84 Acres



SALE PRICE \$1,550,000

- Quick access to W. Picacho Ave and I-10
- Large office with clear span warehouse, including multiple roll-up doors and truck ramp
- Fenced yard with vacant ±.50 Acre of land



got space™

Genieve Posen

John Algermissen, COIM genieve@sunvista.com johna@sunvista.com 505 998 1568 505 998 5734

INCLUDES FENCED YARD AND ADDITIONAL ±.50 ACRE LOT

750 N 17th St. | Las Cruces, NM 88005



SITE

AVAILABLE

Warehouse: ±11,414 SF ±6,835 SF Office: ±18,249 SF Total:

Land: ±1.84 Acres

(Includes ±0.46 Ac. lot)

ZONING

Dona Ana Country Incorporated

HIGHLIGHTS

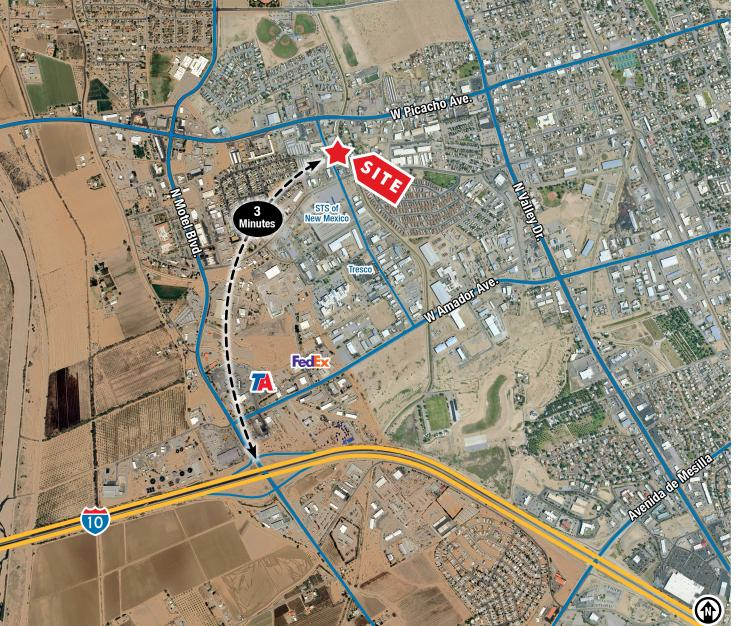
- Warehouse: Clear span, 17-20' ceiling, (1) 8x10' Roll-up Dock Door with Truck Ramp, (3) 8x10' Grade-level roll-up doors. Skylights, 4 swamp units, heater, 7' high concrete walls in warehouse. Single phase power
- Skylights in warehouse, 4 swamp units
- Large Yard with perimeter fencing & 4 access gates
- Vacant ±.50 acre of land that can support additional buildings or lay-down yard
- 24 parking spaces
- Note: 3,676 SF can be added to the total warehouse space by removing the added offices located in the warehouse.





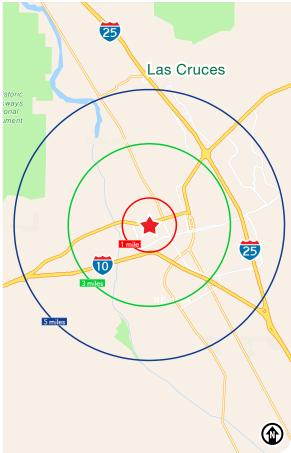
INCLUDES FENCED YARD AND ADDITIONAL ±.50 ACRE LOT

750 N 17th St. | Las Cruces, NM 88005



LOCATION			
Demographics	1 mile	3 mile	5 mile
Total Population	8,100	48,794	11,565
Average HH Income	\$54,300	\$64,253	\$75,412
Daytime Employment	7,857	32,179	63,747

2024 Forecasted by Esri





INCLUDES FENCED YARD AND ADDITIONAL ±.50 ACRE LOT

750 N 17th St. | Las Cruces, NM 88005














Genieve Posen genieve@sunvista.com 505 998 1568

INCLUDES FENCED YARD AND ADDITIONAL ±.50 ACRE LOT

750 N 17th St. | Las Cruces, NM 88005











INCLUDES FENCED YARD AND ADDITIONAL ±.50 ACRE LOT

750 N 17th St. | Las Cruces, NM 88005

